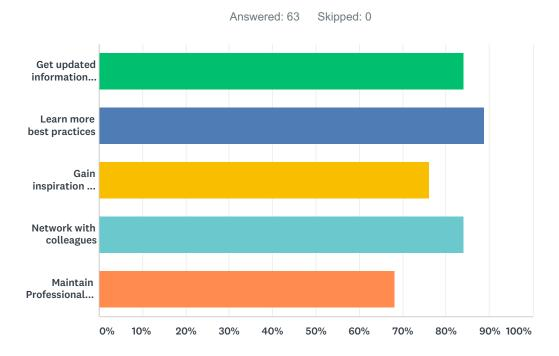
Q1 Email

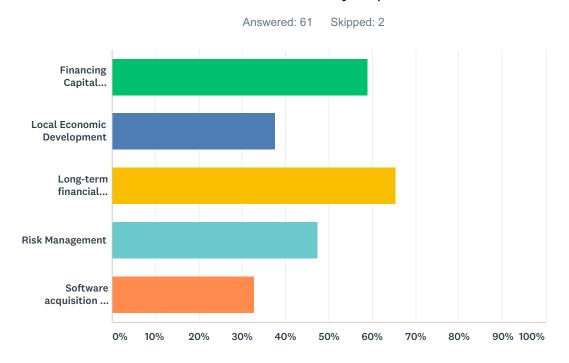
Answered: 63 Skipped: 0

Q2 Why do you attend professional conferences? (check all that apply)



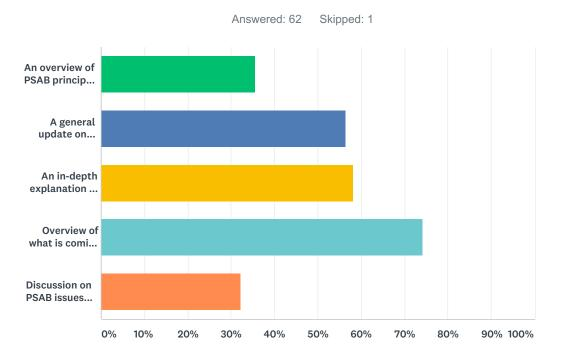
ANSWER CHOICES	RESPONSES	RESPONSES	
Get updated information from the experts	84.13%	53	
Learn more best practices	88.89%	56	
Gain inspiration and ideas	76.19%	48	
Network with colleagues	84.13%	53	
Maintain Professional Development hours	68.25%	43	
Total Respondents: 63			

Q3 We usually have two focus areas for each conference. What areas are you interested in for the 2018 conference? (choose any that are relevant to you)



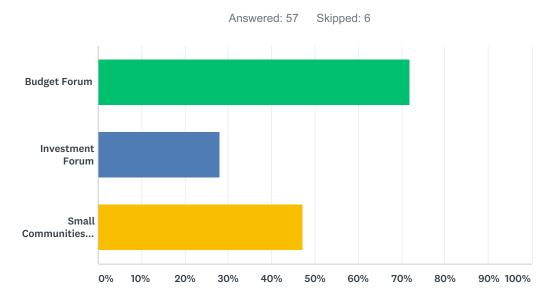
ANSWER CHOICES	RESPONSES	
Financing Capital Projects	59.02%	36
Local Economic Development	37.70%	23
Long-term financial planning	65.57%	40
Risk Management	47.54%	29
Software acquisition & implementation	32.79%	20
Total Respondents: 61		

Q4 The PSAB update is a regular part of our conference. Select all topics that you interested in:



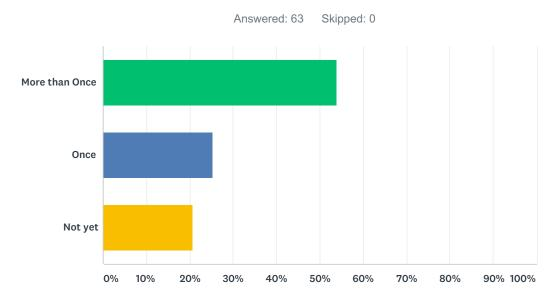
ANSWER CHOICES	RESPONSES	
An overview of PSAB principles and current standards.	35.48%	22
A general update on status of current initiatives	56.45%	35
An in-depth explanation of standards due to be implemented	58.06%	36
Overview of what is coming up in future years	74.19%	46
Discussion on PSAB issues with the facilitator and colleagues	32.26%	20
Total Respondents: 62		

Q5 We often have specialized forums at our conferences for groups of 5 to 25 participants. Please indicate any you may be interested in.



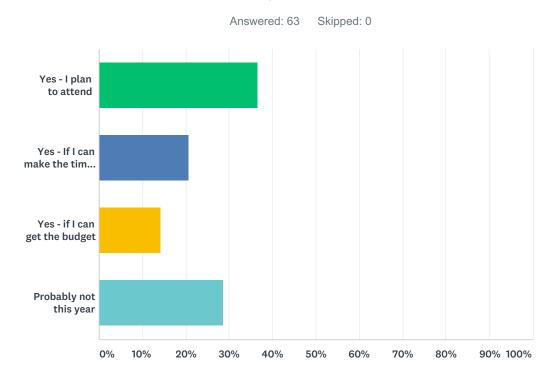
ANSWER CHOICES	RESPONSES	
Budget Forum	71.93%	41
Investment Forum	28.07%	16
Small Communities Forum	47.37%	27
Total Respondents: 57		

Q6 Have you attended our conferences in the past?



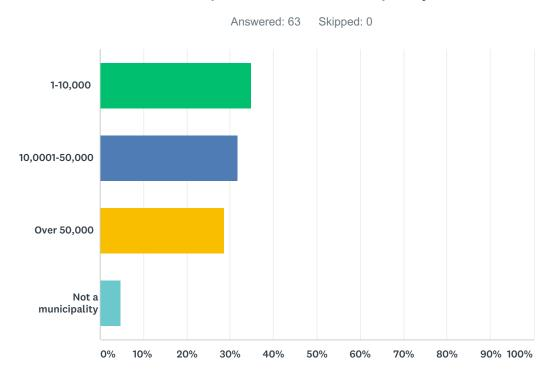
ANSWER CHOICES	RESPONSES	
More than Once	53.97%	34
Once	25.40%	16
Not yet	20.63%	13
TOTAL		63

Q7 Will you be attending our conference in Winnipeg in September next year?



ANSWER CHOICES	RESPONSES	
Yes - I plan to attend	36.51%	23
Yes - If I can make the time work	20.63%	13
Yes - if I can get the budget	14.29%	9
Probably not this year	28.57%	18
TOTAL		63

Q8 Population of Municipality?



ANSWER CHOICES	RESPONSES	
1-10,000	34.92%	22
10,0001-50,000	31.75%	20
Over 50,000	28.57%	18
Not a municipality	4.76%	3
TOTAL		63